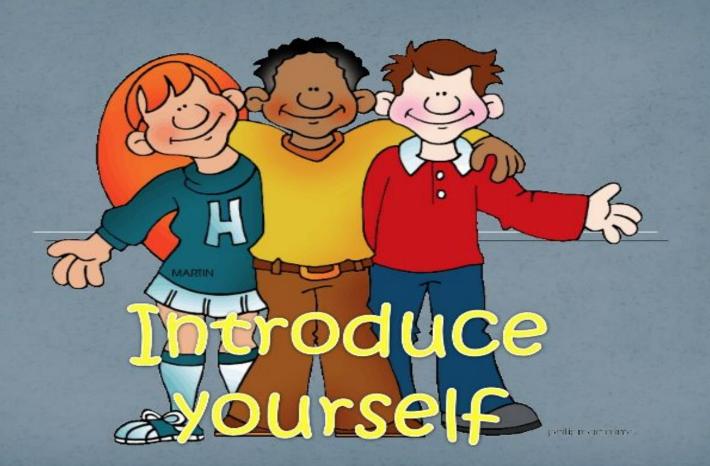


# WCSD Strategic Planning

February 22, 2019



## LCAP Aligns with our Strategic Plan



#### Walnut Creek School District

A Community with Purpose 2017- 2020

	۰	000		
w	٠	0	io	r
		3	·	

#### Engage, Inspire, and Empower ALL Learners

### Mission

To inspire a community of learners empowered to positively engage with the world through discovery, innovation, and creativity.

### Focus Areas

### Teaching & Learning

To inspire, engage and empower learners with our learning process, culture, and curriculum.

### 21st Century Learning Environments


To create diverse student centered spaces where stakeholders are welcomed in an accessible and flexible teaching and learning environment.

#### Stakeholder Engagement

To thoughtfully develop inclusive engagement strategies tailored to the unique needs of all stakeholders in our community.

### LCAP Goals

- 1. Provide all students high-quality classroom instruction and standards aligned curriculum.
- Improve the achievement of all students (including English Learners, Socioeconomically Disadvantaged Students, and Students with Disabilities) in reaching high academic standards and attaining proficiency in ELA and Mathematics.
- 3. All students will have a safe and supportive school culture, climate, and learning environment to promote academic achievement and physical & emotional health.
- 4. Engage parents and community members as partners to work within and across schools to support student learning.



### Walnut Creek Elementary School District





Engage, Inspire and Empower ALL Learners!

3,593

**SED 12.4%** 

**EL 10.6%** 

High Bleeds Students

### 2017 - 2020 LCAP Goals & Actions

High Quality Standards-Aligned Instruction

Supporting High Needs Students

Supportive Culture and Climate

Compus

supervision

Parent and Community Partnership



Reading & writing workshop resources and professional development



Resources and professional learning to support mathematics.



Instructional Coach Program



Implement Next Generation Science Standards



Resources and professional learning to



Differentiated instruction

Reading and

intervention.

assessments

and on-going

Common

district

Improve

instruction

Learners

recording

Increase aupport for

during school

day at Title I Schools

intervention

and 504 plans

seeses System for



Monitor and report student attendance



Implement and provide staff development in positive behavioral supports and interventions



Districtwide approach to support Social Emotional wellness of students and stoff



Provide program for 5th grade students moving to WCI





Communicate expectations of student learning







programs Provide regular and consistent communication



# **May 2018 Youth Truth Survey Participation**

### **STUDENTS**

 1,160 middle school students

### **FAMILIES**

- 1,388 elementary parents
- 723 middle school parents



Over 3,000
Walnut Creek School
District Community
Members!

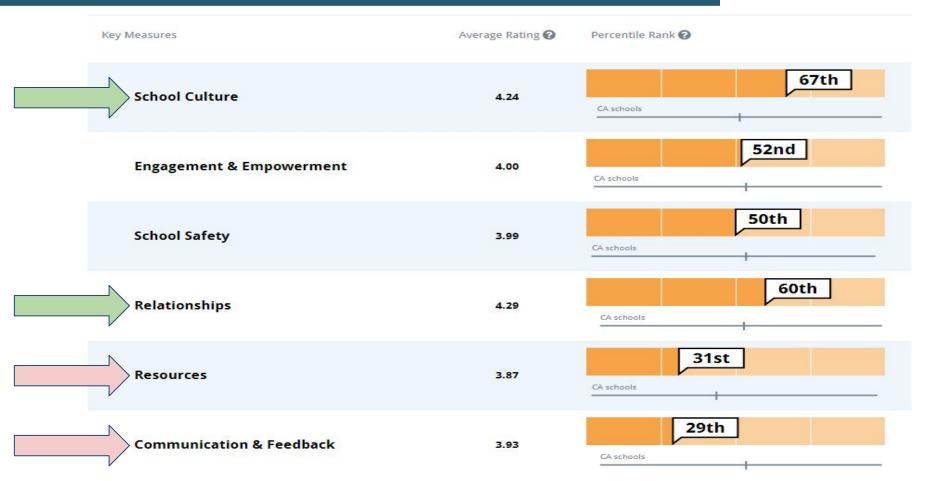




School Family Enrollment	Survey Responses Received	Participation Rate
Buena Vista: 360	237	66%
Indian Valley: 304	271	89%
Murwood: 280	173	62%
Parkmead: 340	325	96%
Tice Creek (K-5): 264	133	50%
Walnut Heights: 298	249	84%
Tice Creek 6-8: 153	89	58%
WCI: 958	634	66%

### **Elementary Families**





# Elementary Families YouthTruth A NATIONAL NONPROFIT

## Relative Student Group Ratings Compared to Participating Schools

	F/R Lunch	Not F/R Lunch	English	Other	General Ed	SPED
	(49)	(619)	(854)	Language (109)	(743)	(121)
School Culture	82nd	68th	70th	63rd	79th	30th
Engagement Empowerment	94th	48th	57th	33rd	57th	35th
School Safety	90th	44th	50th	79th	58th	30th
Relationships	71st	60th	52nd	67th	65th	27th
Resources	61st	27th	29th	18th	40th	18th
Communication & Feedback	51st	30th	25th	55th	37th	19th







WCSD Elementary Family Survey 2017-18, Youth Truth Survey	WCSD Percent Positive Ratings (4-5)	Typical School Nationally	
They would recommend their school to parents seeking a school for their child	89%	81%	
Their child is getting a high quality education at this school	79%	77%	
School Culture - degree to which families believe their school fosters shared goals, respect, fairness, and diversity.	67th Percent	tile Rank	
Their school's employees are committed to the success of the school	90%	85%	
Their school is respectful of different races, ethnicities, genders, and backgrounds	89%	87%	
Their school creates a friendly environment	90%	87%	
They understand their school's goals	77%	79%	
They believe in their school's mission	84%	83%	
Their school's policies are administered fairly and consistently	76%	76%	

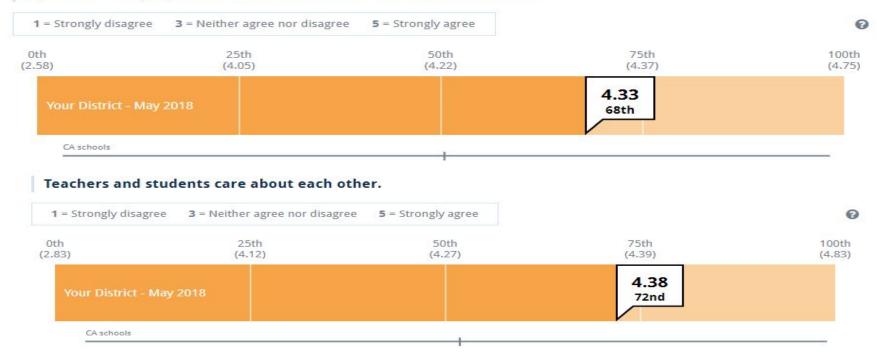






# **Elementary Family Survey**

My school's employees are committed to the success of the school.

















## Academic ELA Grades 3-8 Reference Grid Fall 2018

				Change		
	Level	Declined Significantly by more than 15 points	Declined  by 3 to 15 points	Maintained  Declined by less than 3 points or increased by less than 3 points	Increased  By 3 to less than 15 points	Increased Significantly By 15 points or more
	Very High 45 or more points above	Green	Green	Blue	Blue	Blue
	High 10 above to less than 45 points above	Green	Green	Green	Green	Blue
Status	Median 5 below to less than 10 points above	Yellow	Yellow	Yellow	Green	Green
	Low More than 5 below to 70 points below	Orange	Orange	Orange	Yellow	Yellow
	Very Low More than 70 points below	Red	Red	Red	Orange	Orange

CA School Dashboard	Fall 2017		Fall 2018			
ACADEMIC PERFORMANCE						
ENGLISH LANGUAGE ARTS	Perf Level	# of Students	Perf Level	# of Students	Points Away from L3	One Year Change
All Students		2,304		2,270	47.4	Maintained +2.3
MATHEMATICS	Perf Level	# of Students	Perf Level	# of Students	Points Away from L3	One Year Change
All Students		2,304		2,268	39.7	Increased +6.2
ENGLISH LEARNER PROGRESS	Perf Level	# of Students	Perf Level	# of Students		One Year Change
English Learners	N/A	N/A	None	365	L4= 45.2%	Baseline
ACADEMIC ENGAGEMENT						

# **Group Activity**

- Review Goal & Action Steps (5 minutes)
- Review Metrics (5 minutes)
- Brainstorm Bright Spots, Priorities for Change, New Ideas (10 minutes)

# Next Steps...April 12th

- Review summary of LCAP engagement sessions
- Prioritize Action Steps for 2019-20 LCAP
- Complete Storyboard

